ORIGINAL ARTICLE

Polypill Strategy in Secondary Cardiovascular Prevention

J.M. Castellano, S.J. Pocock, D.L. Bhatt, A.J. Quesada, R. Owen,
A. Fernandez-Ortiz, P.L. Sanchez, F. Marin Ortuño, J.M. Vazquez Rodriguez,
A. Domingo-Fernández, I. Lozano, M.C. Roncaglioni, M. Baviera, A. Foresta,
L. Ojeda-Fernandez, F. Colivicchi, S.A. Di Fusco, W. Doehner, A. Meyer,
F. Schiele, F. Ecarnot, A. Linhart, J.-C. Lubanda, G. Barczi, B. Merkely,
P. Ponikowski, M. Kasprzak, J.M. Fernandez Alvira, V. Andres, H. Bueno,
T. Collier, F. Van de Werf, P. Perel, M. Rodriguez-Manero, A. Alonso Garcia,
M. Proietti, M.M. Schoos, T. Simon, J. Fernandez Ferro, N. Lopez, E. Beghi,
Y. Bejot, D. Vivas, A. Cordero, B. Ibañez, and V. Fuster,
for the SECURE Investigators*

ABSTRACT

BACKGROUND

A polypill that includes key medications associated with improved outcomes (aspirin, angiotensin-converting-enzyme [ACE] inhibitor, and statin) has been proposed as a simple approach to the secondary prevention of cardiovascular death and complications after myocardial infarction.

METHODS

In this phase 3, randomized, controlled clinical trial, we assigned patients with myocardial infarction within the previous 6 months to a polypill-based strategy or usual care. The polypill treatment consisted of aspirin (100 mg), ramipril (2.5, 5, or 10 mg), and atorvastatin (20 or 40 mg). The primary composite outcome was cardiovascular death, nonfatal type 1 myocardial infarction, nonfatal ischemic stroke, or urgent revascularization. The key secondary end point was a composite of cardiovascular death, nonfatal type 1 myocardial infarction, or nonfatal ischemic stroke.

RESULTS

A total of 2499 patients underwent randomization and were followed for a median of 36 months. A primary-outcome event occurred in 118 of 1237 patients (9.5%) in the polypill group and in 156 of 1229 (12.7%) in the usual-care group (hazard ratio, 0.76; 95% confidence interval [CI], 0.60 to 0.96; P=0.02). A key secondary-outcome event occurred in 101 patients (8.2%) in the polypill group and in 144 (11.7%) in the usual-care group (hazard ratio, 0.70; 95% CI, 0.54 to 0.90; P=0.005). The results were consistent across prespecified subgroups. Medication adherence as reported by the patients was higher in the polypill group than in the usual-care group. Adverse events were similar between groups.

CONCLUSIONS

Treatment with a polypill containing aspirin, ramipril, and atorvastatin within 6 months after myocardial infarction resulted in a significantly lower risk of major adverse cardiovascular events than usual care. (Funded by the European Union Horizon 2020; SECURE ClinicalTrials.gov number, NCT02596126; EudraCT number, 2015-002868-17.)

The authors' full names, academic degrees, and affiliations are listed in the Appendix. Dr. Fuster can be contacted at vfuster@cnic.es or at Centro Nacional de Investigaciones Cardiovasculares, Melchor Fernández Almagro 3, Madrid 28029, Spain

*A list of the SECURE investigators is provided in the Supplementary Appendix, available at NEJM.org.

This article was published on August 26, 2022, at NEJM.org.

DOI: 10.1056/NEJMoa2208275
Copyright © 2022 Massachusetts Medical Society.

ARDIOVASCULAR DISEASE IS THE LEADing cause of death and complications worldwide. Despite effective pharmacotherapy for secondary prevention, the incidence of recurrent ischemic events is still high. Patient adherence to secondary prevention medications has been estimated to be approximately 50%, A lack of adherence that has been associated with poorer outcomes.

Barriers to adherence include factors related to the characteristics of patients, their prescribers, and their health care systems. Certain features regarding the period after myocardial infarction — treatment complexity, polypharmacy, treatment of asymptomatic conditions, coexisting illness, and age — frequently preclude adequate secondary prevention. An increased frequency of dosing and treatment complexity have repeatedly been shown to decrease adherence. The aging of the population and the improved survival of patients with coronary artery disease have resulted in more patients who are eligible for secondary prevention. Patients

A polypill strategy has been shown to improve medication adherence by virtue of treatment simplification.^{7,15-17} A recent meta-analysis of three randomized, controlled trials showed a lower occurrence of cardiovascular events among patients who were assigned to receive a polypill than among control patients in primary prevention.¹⁸

In the phase 3, randomized, controlled, multinational Secondary Prevention of Cardiovascular Disease in the Elderly (SECURE) trial, we assessed the efficacy of a polypill-based strategy, as compared with usual care, with respect to major cardiovascular outcomes in older patients with recent myocardial infarction.

METHODS

TRIAL DESIGN AND OVERSIGHT

The trial was conducted at 113 centers in Spain, Italy, France, Germany, Poland, the Czech Republic, and Hungary (Table S1 in the Supplementary Appendix, available with the full text of this article at NEJM.org). The trial was designed by the members of the steering committee, who oversaw the trial conduct, the collection and analysis of the data, and the interpretation of results, along with staff members at Centro Nacional de Investigaciones Cardiovasculares.

The trial was funded by the European Union

Horizon 2020. Ferrer International provided the polypill that was used in the trial; the company had no other role in the trial. Appropriate approvals were provided by the ethics committee at each trial site. All the patients provided written informed consent.

The first author wrote the first draft of the manuscript, and all the authors made the decision to submit the manuscript for publication. Members of the steering committee vouch for the completeness and accuracy of data and for the fidelity of the trial to the protocol, available at NEJM.org.

PATIENTS

Eligible patients had a history of type 1 myocardial infarction (i.e., attributable to acute coronary atherothrombotic injury resulting from plaque rupture or erosion and thrombosis with or without ST-segment elevation)¹⁹ within the previous 6 months. All the patients were either older than 75 years of age or at least 65 years of age with at least one of the following risk factors: diabetes mellitus, mild or moderate kidney dysfunction (creatinine clearance, 30 to 60 ml per minute per 1.73 m² of body-surface area), previous myocardial infarction (defined as infarction occurring before the index event), previous coronary revascularization (including percutaneous coronary intervention [PCI]) or coronary-artery bypass grafting [CABG]), or previous stroke. Details regarding the eligibility criteria are provided in Table S2. Patients were excluded from the trial if they were receiving oral anticoagulation. Patients who had been scheduled for PCI or CABG did not undergo randomization until after the procedure had been performed.

TRIAL TREATMENTS AND PROCEDURES

Patients were randomly assigned to a polypill strategy or usual care (with a care program determined on the basis of current European Society of Cardiology guidelines) by means of a centralized online system. Randomization was stratified according to trial center. The polypill contained any of three formulations of Polypill AAR40 — a single pill containing aspirin (100 mg), ramipril (2.5, 5, or 10 mg), and atorvastatin (40 mg). If the investigator decided to reduce the atorvastatin dose on the basis of the patient's history or the results of blood tests, the patient could be switched to Polypill AAR20 (same as AAR40 but with a reduced dose of atorvastatin [20 mg]). Among the

patients who had not received ramipril, treatment was started at a dose of 2.5 mg; among those who were already taking an angiotensin-converting—enzyme (ACE) inhibitor, treatment was started at a bioequivalent dose of ramipril. The dose was increased to a goal of 10 mg (if the patient had no unacceptable side effects) at 3-week intervals. Details regarding the two treatment groups are provided in the protocol, available at NEJM.org.

Follow-up visits occurred at months 6, 12, and 24, with additional telephone follow-up at 18, 36, and 48 months. Blood pressure was recorded and fasting blood samples were obtained at every visit. At 6-month and 24-month intervals, adherence was measured with the use of the eightitem Morisky Medication Adherence Scale, which ranges from 0 to 8, with higher scores indicating better adherence.²⁰ Treatment satisfaction was measured at baseline and at 24 months with the use of the Treatment Satisfaction Questionnaire for Medication.

EFFICACY AND SAFETY OUTCOMES

The primary outcome was a composite of cardiovascular death, nonfatal type 1 myocardial infarction, nonfatal ischemic stroke, or urgent coronary revascularization. The key secondary outcome was a composite of cardiovascular death, nonfatal type 1 myocardial infarction, or nonfatal ischemic stroke. Other secondary outcomes included individual components of the primary outcome, treatment adherence at 2 years, a change in risk-factor control at 2 years (with measurement of the low-density lipoprotein [LDL] cholesterol level and systolic and diastolic blood pressure), and treatment satisfaction. All cardiovascular events were adjudicated by an independent clinical-events committee whose members were unaware of treatment assignments.

Secondary safety outcomes included death from any cause and adverse events (including bleeding, kidney failure, drug allergic reaction, and drug discontinuation). A complete list of efficacy and safety outcomes is provided in the trial protocol.

STATISTICAL ANALYSIS

The primary composite outcome was evaluated for noninferiority, which was defined as an upper boundary of the one-sided 97.5% confidence interval of less than 1.373 for the hazard ratio. Once the criterion for noninferiority had been met, a test for superiority with respect to the pri-

mary outcome was performed. A test for superiority for the key secondary outcome would be performed only if superiority for the primary outcome was confirmed. All other secondary outcomes were considered to be exploratory.

For the primary composite outcome, an annual event rate of 7.2% was expected in the usual-care group. We determined that a sample size of 3206 patients with a minimum 2 years of follow-up would provide 90% power to reject a finding of noninferiority and 80% power to detect a 21% relative risk reduction in the polypill group, with a two-sided alpha level of 0.05, assuming 5% loss to follow-up. The projected annual event rate in the usual-care group was later revised to 7.7% on the basis of 3 years of recruitment and a minimum of 2 years of follow-up so that a sample size of 2514 patients would have 78% power to detect superiority.

Analyses were performed according to the intention-to-treat principle. Per-protocol analyses were performed for the primary outcome and key secondary outcome after the exclusion of patients with a major protocol deviation. A P value of less than 0.05 was considered to indicate statistical signifiance.

We performed Kaplan-Meier analyses and logrank tests to calculate time-to-event values. Proportional-hazards models were stratified according to country and were used to estimate hazard ratios with 95% confidence intervals. Missing outcome data were not imputed for analysis of the primary outcome or key secondary outcome. Sensitivity analyses of the primary outcome and key secondary outcome were performed after adjustment for age (<75 years or ≥75 years) and for the presence or absence of diabetes, mild or moderate kidney dysfunction, and previous cardiovascular events (myocardial infarction, stroke, or revascularization). Sensitivity analyses were also performed to consider noncardiovascular death as a competing risk for the primary outcome and key secondary outcome.

For secondary outcomes aside from the key secondary outcome, the 95% confidence intervals were not adjusted for multiple testing and should not be used to infer definitive treatment effects. Ordinal logistic regression was used to calculate common odds ratios comparing adherence categories. Mean differences in scores for treatment satisfaction and changes in risk factors from baseline were compared with the use of two-sample

Characteristic	Polypill Group (N=1237)	Usual-Care Group (N = 1229)
Age	, ,	, ,
Mean — yr	75.8±6.7	76.1±6.5
Distribution — no. (%)		
<75 yr	516 (41.7)	482 (39.2)
> ≥75 yr	721 (58.3)	747 (60.8)
Sex — no. (%)		, ,
Male	853 (69.0)	848 (69.0)
Female	384 (31.0)	381 (31.0)
Country — no. (%)		. ,
Czech Republic	85 (6.9)	87 (7.1)
France	74 (6.0)	70 (5.7)
Germany	182 (14.7)	184 (15.0)
Hungary	45 (3.6)	45 (3.7)
Italy	366 (29.6)	365 (29.7)
Poland	63 (5.1)	60 (4.9)
Spain	422 (34.1)	418 (34.0)
Race — no. (%)†		
White	1221 (98.7)	1211 (98.5)
Black	3 (0.2)	0
Other	7 (0.6)	10 (0.8)
Missing data	6 (0.5)	8 (0.7)
Education level — no. (%)		
Less than high school	580 (46.9)	576 (46.9)
Some high school	415 (33.5)	424 (34.5)
More than high school	179 (14.5)	162 (13.2)
Missing data	63 (5.1)	67 (5.5)
Employment — no. (%)		
Full time	37 (3.0)	27 (2.2)
Part time	17 (1.4)	13 (1.1)
Not working	39 (3.2)	34 (2.8)
Retired	1117 (90.3)	1132 (92.1)
Missing data	27 (2.2)	23 (1.9)

^{*} Plus-minus values are means ±SD. Details regarding the patients' vital signs and medical history at baseline are provided in Tables S4 and S5.

t-tests and analysis of covariance, respectively. The numbers of safety outcomes were summarized according to treatment group and compared with the use of chi-square tests. All analyses were performed with the use of Stata software, version 17.0 (StataCorp).

RESULTS

PATIENTS

From August 2016 through December 2019, a total of 4003 patients underwent screening; of these patients, 1504 (37%) were either not eligi-

[†] Race was reported by the patients.

ble or declined to participate in the trial. A total of 2499 patients underwent randomization (1258 to the polypill group and 1241 to the usual-care group). The median time between the index myocardial infarction and randomization was 8 days (interquartile range [IQR], 3 to 37). Follow-up data were missing for 21 patients in the polypill group and 12 in the usual-care group, so the intention-to-treat population consisted of 2466 patients (1237 in the polypill group and 1229 in the usual-care group) (Fig. S1). Of these patients, withdrawal during follow-up was reported in 174 patients in the polypill group and 166 in the usual-care group; data for these patients were censored at time of withdrawal (Table S3).

The demographic and medical characteristics and vital signs of the patients at baseline are shown in Tables 1, S4, and S5. The mean age was 76.0±6.6 years, 31.0% of the patients were women, 77.9% had hypertension, 57.4% had diabetes, and 51.3% had a history of smoking. The mean systolic blood pressure was 129.1±17.7 mm Hg, and the mean LDL cholesterol level was 89.2±37.2 mg per deciliter.

TREATMENT EFFECTS

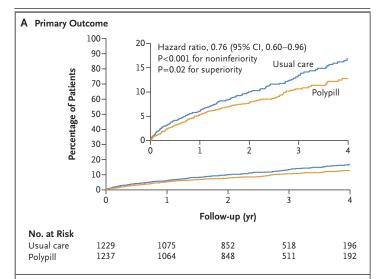
Most patients in the polypill group (91.7%) received the 40-mg formulation of atorvastatin (Table S6), whereas 40.4% of the patients in the usual-care group were treated with a high-potency statin drug (Table S7). The use of ACE inhibitors in the usual-care group is shown in Table S8. A total of 98.7% of the patients in the usual-care group received aspirin, and the percentage of patients who received an additional antiplatelet agent was 94.0% in the polypill group and 95.1% in the usual-care group (Table S9). Total numbers of cardiovascular therapies are shown in Table S10.

At 6 months, high levels of adherence were seen in 70.6% of the patients in the polypill group and in 62.7% of those in the usual-care group (risk ratio, 1.13; 95% confidence interval [CI], 1.06 to 1.20) (Table 2). At 24 months, high levels of adherence were seen in 74.1% of the patients in the polypill group and in 63.2% of those in the usual-care group (risk ratio, 1.17; 95% CI, 1.10 to 1.25).

The mean systolic and diastolic blood pressure levels at 24 months were 135.2 mm Hg and 74.8 mm Hg, respectively, in the polypill group and 135.5 mm Hg and 74.9 mm Hg, respectively,

Table 2. Treatment Adherence at 6 Months and 24	nce at 6 Month:		Months.*						
Treatment Adherence		Polypil	Polypill Group			Usua	Usual-Care Group		Risk Ratio (95% CI)†
	No. of Patients	Low	Medium	High	No. of Patients	Low	Medium	High	
		qunu	number of patients (percent)	ercent)		n	number of patients (percent)	ercent)	
At 6 mo	1077	59 (5.5)	258 (24.0) 760 (70.6)	760 (70.6)	1057	100 (9.5)	294 (27.8)	663 (62.7)	1.13 (1.06–1.20)
At 24 mo	881	37 (4.2)	191 (21.7) 653 (74.1)	653 (74.1)	851	(6.9)	254 (29.8)	538 (63.2)	1.17 (1.10–1.25)

Treatment adherence was measured with the use of the eight-item Morisky Medication Adherence Scale, which ranges from 0 to 8, as follows: low adherence, <6; medium adherence, probability of high treatment adherence as compared with low or medium adherence in the polypill group as compared with the usual-care group. definitive treatment effects. The 95% confidence intervals were not adjusted for multiple testing and should not be used to infer 6 to <8; and high adherence, 8. The risk ratio was calculated as the



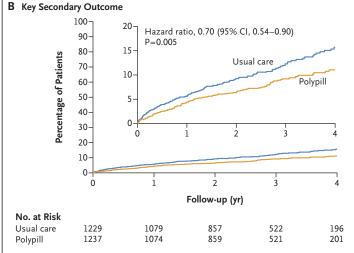


Figure 1. Primary and Key Secondary Outcome at a Median of 36 Months. Panel A shows the cumulative incidence of a primary-outcome event (death from cardiovascular causes, nonfatal type 1 myocardial infarction, nonfatal ischemic stroke, or urgent revascularization) in the polypill group and the usual-care group. Panel B shows the cumulative incidence of a key secondary-outcome event (cardiovascular death, nonfatal type 1 myocardial infarction, or nonfatal ischemic stroke). The insets show the same data on an expanded y axis.

in the usual-care group (Table S11). No substantial differences were found in LDL cholesterol levels over time between the groups, with a mean value at 24 months of 67.7 mg per deciliter in the polypill group and 67.2 mg per deciliter in the usual-care group. The distribution of LDL cholesterol levels and systolic and diastolic blood pressures among patients in the two groups at each follow-up visit is provided in Figure S2.

At 6 months, results from the treatment sat-

isfaction questionnaire for medication revealed a mean (±SD) global satisfaction score of 71.5±18.1 for 847 patients in the polypill group and 67.7±18.5 for 818 patients in the usual-care group (Table S12). At 24 months, the global satisfaction score was 74.4±17.5 and 67.8±17.9, respectively.

PRIMARY OUTCOME

The median follow-up duration was 3.0 years (IQR, 2.0 to 3.9). A primary-outcome event (cardiovascular death, nonfatal type 1 myocardial infarction, nonfatal ischemic stroke, or urgent revascularization) occurred in 118 of 1237 patients (9.5%) in the polypill group and in 156 of 1229 (12.7%) in the usual-care group (hazard ratio, 0.76; 95% CI, 0.60 to 0.96; P<0.001 for noninferiority; P=0.02 for superiority) (Fig. 1A and Table 3). A key secondary-outcome event (a composite of cardiovascular death, type 1 myocardial infarction, or ischemic stroke) occurred in 101 patients (8.2%) in the polypill group and in 144 (11.7%) in the usual-care group (hazard ratio, 0.70; 95% CI, 0.54 to 0.90; P=0.005) (Fig. 1B).

All components of the primary outcome contributed to the observed treatment effect (Fig. S3). Cardiovascular death occurred in 48 patients (3.9%) in the polypill group and in 71 (5.8%) in the usual-care group (hazard ratio, 0.67; 95% CI, 0.47 to 0.97). The frequency of death from any cause was similar in the two groups (hazard ratio, 0.97; 95% CI, 0.75 to 1.25) (Table S13). Treatment effects with respect to the primary outcome in prespecified subgroups (according to country, age, sex, and the presence or absence of diabetes, chronic kidney disease, and previous vascular event) are shown in Figure 2. Results of the per-protocol analyses were consistent with those of the primary analyses (Table S14). Sensitivity analyses with respect to the primary and secondary outcomes after adjustment for sex, age (<75 years or ≥75 years), and the presence or absence of diabetes, chronic kidney disease, and previous vascular events also remained consistent (Table S15). Analyses that were stratified according to trial center are shown in Table S16. The results of sensitivity analyses were consistent with those of the primary analysis; in these analyses, death from noncardiovascular causes was considered as a competing risk for the primary outcome, for the key secondary outcome, and for cardiovascular death; death from any cause was considered as a competing risk for

Outcome	Polypill (N = 1237)	Usual Care (N = 1229)	Hazard Ratio (95% CI)*	P Value
	number of par	tients (percent)		
Primary outcome†	118 (9.5)	156 (12.7)	0.76 (0.60–0.96)	<0.001 for noninferiority 0.02 for superiority
Key secondary outcome				
Composite of cardiovascular death, nonfatal type 1 myocardial infarction, or nonfatal ischemic stroke	101 (8.2)	144 (11.7)	0.70 (0.54–0.90)	0.005
Components of primary outcome				
Cardiovascular death	48 (3.9)	71 (5.8)	0.67 (0.47–0.97)	
Nonfatal type 1 myocardial infarction	44 (3.6)	62 (5.0)	0.71 (0.48–1.05)	
Nonfatal ischemic stroke	19 (1.5)	27 (2.2)	0.70 (0.39–1.26)	
Urgent revascularization	27 (2.2)	28 (2.3)	0.96 (0.57–1.63)	
Safety				
Death from any cause	115 (9.3)	117 (9.5)	0.97 (0.75–1.25)	
Death from noncardiovascular cause	67 (5.4)	46 (3.7)	1.42 (0.97–2.07)	

^{*} The 95% confidence intervals were not adjusted for multiple testing and should not be used to infer definitive treatment effects.

type 1 myocardial infarction, ischemic stroke, and urgent revascularization (Table S17).

ADVERSE EVENTS

Adverse events were reported in 404 of 1237 patients (32.7%) in the polypill group and in 388 of 1229 (31.6%) in the usual-care group. Nonfatal serious adverse events occurred in 237 patients (19.2%) in the polypill group and in 224 (18.2%) in the usual-care group. Other specific safety outcomes in the two groups are provided in Table S18.

DISCUSSION

In the SECURE trial, a treatment strategy for secondary prevention with a polypill containing aspirin, ramipril, and atorvastatin in older patients with recent myocardial infarction resulted in a lower risk of major adverse cardiovascular events than a usual-care strategy of administration of medications on the basis of current European Society of Cardiology guidelines. The results were consistent regardless of country,

age, sex, or the presence or absence of diabetes, chronic kidney disease, or previous revascularization. The trial results are broadly applicable to the general population, especially considering that the average age at the time of a first myocardial infarction is now 65.6 years for men and 72.0 years for women,²¹ along with the high prevalence of diabetes mellitus, chronic kidney disease, and previous coronary artery disease in these patients.^{13,21} Table S19 provides detailed information on the representativeness of the patients who were included in the trial.

The risk reductions that were observed in the polypill group may be explained partly by increased adherence.²² In a trial involving patients with recent myocardial infarction, investigators assessed pharmacy claims to investigate the relationship between adherence to the prescribed drugs and the risk of major adverse cardiovascular events. They found that cardiovascular risk was 27% lower among the patients with a high degree of adherence than among those with a low degree of adherence.⁸ In another similar

[†] The primary outcome was a composite of death from cardiovascular causes, nonfatal type 1 myocardial infarction, nonfatal ischemic stroke, or urgent revascularization.

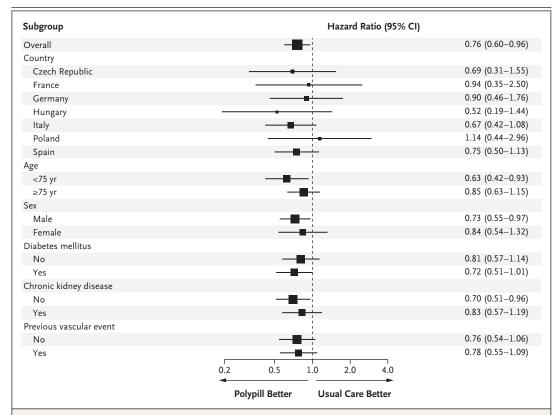


Figure 2. Primary Composite Outcome, According to Subgroup.

Shown is the risk of a primary-outcome event (death from cardiovascular causes, nonfatal type 1 myocardial infarction, nonfatal ischemic stroke, or urgent revascularization) in prespecified subgroups of patients who were receiving either polypill treatment or usual care.

trial with a 2-year follow-up, investigators found that patients who received a polypill containing aspirin, ramipril, and atorvastatin for secondary prevention had a 27% lower frequency of recurrent cardiovascular events than those who received other treatments for lowering lipid levels and blood pressure.²³ These results are consistent with those of our trial and support the hypothesis that the use of a polypill strategy as secondary prevention in older patients reduces the risk of recurrent cardiovascular events, at least partly through increased adherence.

The lack of a between-group difference in blood pressure and LDL cholesterol levels during follow-up may be due partly to the relatively low mean levels for these measures at baseline and partly to the open trial design, which could have resulted in potential differences in health behaviors. The lower risk of cardiovascular events in the absence of substantial differences in blood pressure and LDL cholesterol levels may be further

explained by pleiotropic effects of statins and ACE inhibitors beyond the effects on LDL levels and blood pressure levels, respectively.^{24,25} Furthermore, trials in which antiplatelet therapy was compared with placebo have shown a relative risk reduction of 20% or more in similar populations, so the greater adherence to the aspirin component of the polypill may add to this benefit.²⁶

Among the components of the primary outcome, the frequency of cardiovascular death was 3.9% in the polypill group and 5.8% in the usualcare group. However, because this is an exploratory analysis, no formal inference can be drawn from these values.

The incidence of death from any cause was similar in the two groups. Although there was no substantial between-group difference in the incidence of death from noncardiovascular causes, more cases were observed in the polypill group than in the usual-care group, driven mainly by cancer deaths (21 in the polypill group vs. 11 in

the usual-care group). This finding may be explained by competing risks between cardiovascular and cancer mortality²⁷ — in other words, fewer cardiovascular deaths in the polypill group left more patients vulnerable to die from noncardiovascular causes (e.g., cancer), particularly in consideration of the average age of the patients and the fact that 55% were current or previous smokers. Adverse events were similar in the two groups.

This trial has some limitations. Although the trial was not performed in a blinded manner, the event adjudicators were unaware of trial-group assignments, and the outcome assessments were unbiased. No adjustment was made for multiple comparisons of secondary outcomes, so any between-group difference in the incidence of cardiovascular death should be viewed as hypothesisgenerating. Withdrawal and loss to follow-up may potentially bias comparisons between groups, although the frequency of withdrawal was similar in the two groups. All the patients were enrolled by the end of 2019 before the start of the pandemic. Given the high-risk nature of the patients, it is reasonable to infer that the pandemic precluded some patients from completing trial visits, owing to site closures, travel restrictions, and stay-at-home requirements, especially during the year 2020.²⁸

In the current trial involving older patients

with recent myocardial infarction, a treatment strategy that was based on the receipt of a polypill containing aspirin, ramipril, and atorvastatin for secondary prevention led to a lower frequency of cardiovascular events than a usual-care strategy. The use of a cardiovascular polypill as a substitute for several separate cardiovascular drugs could be an integral part of an effective secondary prevention strategy. By simplifying treatment complexity and improving availability, the use of a polypill is a widely applicable strategy to improve accessibility and adherence to treatment, thus decreasing the risk of recurrent disease and cardiovascular death.

Supported by a grant (633765) from the European Union Horizon 2020 research and innovation program. Centro Nacional de Investigaciones Cardiovasculares (CNIC), a nonprofit public institution, is supported by Instituto de Salud Carlos III, the Ministerio de Ciencia e Innovación, and the Pro CNIC Foundation and is a Severo Ochoa Center of Excellence (grant CEX2020-001041-S funded by MICIN/ AEI/10.13039/501100011033). CNIC receives royalties for the sales of the polypill from Ferrer International. In Spain, project management and monitoring was performed the Spanish Clinical Research Network, a public network funded by Instituto de Salud Carlos III (grant numbers PTC20/00018 and PT17/0017); the State Plan for Research, Development, and Innovation 2013-16; the State Plan for Scientific and Technical Research and Innovation 2017-20; and the Subdirectorate General for Evaluation and Promotion of Research, with cofunding from the European Regional Development Fund.

Disclosure forms provided by the authors are available with the full text of this article at NEJM.org.

A data sharing statement provided by the authors is available with the full text of this article at NEJM.org.

APPENDIX

The authors' full names and academic degrees are as follows: Jose M. Castellano, M.D., Ph.D., Stuart J. Pocock, Ph.D., Deepak L. Bhatt, M.D., M.P.H., Antonio J. Quesada, Ph.D., Ruth Owen, M.Sc., Antonio Fernandez-Ortiz, M.D., Ph.D., Pedro L. Sanchez, M.D., Ph.D., Francisco Marin Ortuño, M.D., Ph.D., Jose M. Vazquez Rodriguez, M.D., Alexandra Domingo-Fernández, B.Sc., Iñigo Lozano, M.D., Maria C. Roncaglioni, M.Sc., Marta Baviera, Pharm.D., Andreana Foresta, M.Sc., Luisa Ojeda-Fernandez, Ph.D., Furio Colivicchi, M.D., Stefania A. Di Fusco, M.D., Wolfram Doehner, M.D., Ph.D., Antje Meyer, Ph.D., François Schiele, M.D., Ph.D., Fiona Ecarnot, Ph.D., Aleš Linhart, M.D., D.Sc., Jean-Claude Lubanda, M.D., Ph.D., Gregory Barczi, M.D., Ph.D., Bela Merkely, M.D., Ph.D., D.Sc., Piotr Ponikowski, M.D., Ph.D., Marta Kasprzak, Ph.D., Juan M. Fernandez Alvira, Ph.D., Vicente Andres, Ph.D., Hector Bueno, M.D., Ph.D., Timothy Collier, M.Sc., Frans Van de Werf, M.D., Ph.D., Pablo Perel, M.D., Ph.D., Moises Rodriguez-Manero, M.D., Ph.D., Angeles Alonso Garcia, M.D., Marco Proietti, M.D., Ph.D., Mikkel M. Schoos, M.D., Ph.D., Tabassome Simon, M.D., Ph.D., Jose Fernandez Ferro, M.D., Nicolas Lopez, M.D., Ph.D., Ettore Beghi, M.D., Yannick Bejot, M.D., Ph.D., David Vivas, M.D., Ph.D., Alberto Cordero, M.D., Ph.D., Borja Ibañez, M.D., Ph.D., and Valentin Fuster, M.D., Ph.D.

The authors' affiliations are as follows: Centro Nacional de Investigaciones Cardiovasculares (J.M.C., S.J.P., A.J.Q., A.F.-O., J.M.F.A., V.A., H.B., J.F.F., B.I., V.F.), Centro Integral de Enfermedades Cardiovasculares, Hospital Universitario Monteprincipe, Grupo HM Hospitales (J.M.C.), Hospital Clínico San Carlos, Universidad Complutense (A.F.-O., D.V.), Centro de Investigacion Biomedica en Red de Enfermedades Cardiovasculares (A.F.-O., P.L.S., F.M.O., J.M.V.R., V.A., H.B., A.C., B.I.), Unidad de Investigación Clínica y Ensayos Clínicos, Instituto de Investigación Sanitaria del Hospital Clínico San Carlos (A.D.-F.), Health Research Institute, October 12 Hospital (H.B.), Fundación Jiménez Díaz University Hospital (J.F.F., B.I.), and Universidad Autonóma de Madrid (J.F.F.), Madrid, the Department of Cardiology, Hospital Universitario Salamanca, Salamanca (P.L.S.), servicio de Cardiología, Hospital Clínico Universitario Virgen de la Arrixaca, Murcia (F.M.O.), Servicio de Cardiología, Hospital Universitario A Coruña, Instituto de Investigación Biomédica A Coruña, La Coruña (J.M.V.R.), Servicio de Cardiología, Hospital Universitario de Cabueñes, Gijón (I.L.), the Cardiovascular Area and Coronary Unit, University Clinical Hospital of Santiago de Compostela, Santiago (M.R.-M.), the Department of Neurology, Hospital Universitario Rey Juan Carlos, Getafe (J.F.F.), and Servicio de Neurología, Hospital General Universitario de Alicante (N.L.), and the Department of Cardiology, Hospital Universitario de San Juan (A.C.), Alicante — all in Spain; the Department of Medical Statistics (S.J.P., R.O., T.C.) and the Centre for Global Chronic Conditions (P. Perel), London School of Hygiene and Tropical Medicine, and Imperial College NHS Trust (A.A.G.), London, and Liverpool Centre for Cardiovascular Science, University of Liverpool and Liverpool Heart and Chest Hospital, Liverpool (M.P.) — all in the United Kingdom; Brigham and Women's Hospital Heart and Vascular Center and Harvard Medical

School (D.L.B.) — both in Boston; the Laboratory of Cardiovascular Prevention (M.C.R., M.B.P.D., A.F., L.O.-F.) and Laboratorio di Malattie Neurologiche, Dipartimento di Neuroscienze (E.B.), IRCCS, the Geriatric Unit, IRCCS Istituti Clinici Scientifici Maugeri (M.P.), and the Department of Clinical Sciences and Community Health, University of Milan (M.P.), Milan, and the Clinical and Rehabilitation Cardiology Unit, Emergency Department, San Filippo Neri Hospital, Rome (F.C., S.A.D.F.) — all in Italy; Berlin Institute of Health—Center for Regenerative Therapies, the Department of Internal Medicine and Cardiology (Virchow Klinikum), German Center for Cardiovascular Research, and the Center for Stroke Research Berlin, Charité Universitätsmedizin — all in Berlin (W.D., A.M.); the Department of Cardiology, University Hospital Besançon (F.S., F.E.), and University of Burgundy Franche-Comté (F.S., F.E.), Besançon, the Department of Clinical Pharmacology—Clinical Research Platform, Assistance Publique—Hôpitaux de Paris, Hôpital Saint Antoine, French Alliance for Cardiovascular Trials, Sorbonne Université, Paris (T.S.), the Department of Neurology, University Hospital of Dijon Burgundy (Y.B.), the Medical School of Dijon, University of Burgundy (Y.B.), and Hôpital François Mitterrand (Y.B.), Dijon — all in France; the 2nd Department of Medicine, Department of Cardiovascular Medicine of the 1st Faculty of Medicine, Charles University, and General University Hospital — both in Prague (A.L., J.-C.L.); Semmelweis Egyetem Városmajori Szív És Érgyógyászati Klinika, Budapest (G.B., B.M.); the Department of Heart Disease, Medical University, Wrocław, Poland (P. Ponikowski, M.K.); the Department of Cardiovascular Sciences, University of Leuven, Leuven, Belgium (F.V.W.); the Department of Cardiology, Zealand University Hospital, Roskilde, Denmark (M.M.S.); and the Cardiovascular Institute, Icahn School of Medicine at Mount Sinai, New York (V.F.).

REFERENCES

- 1. GBD 2016 Causes of Death Collaborators. Global, regional, and national agesex specific mortality for 264 causes of death, 1980–2016: a systematic analysis for the Global Burden of Disease Study 2016. Lancet 2017;390:1151-210.
- 2. GBD 2017 Causes of Death Collaborators. Global, regional, and national agesex-specific mortality for 282 causes of death in 195 countries and territories, 1980–2017: a systematic analysis for the Global Burden of Disease Study 2017. Lancet 2018;392:1736-88.
- 3. GBD 2017 DALYs and HALE Collaborators. Global, regional, and national disability-adjusted life-years (DALYs) for 359 diseases and injuries and healthy life expectancy (HALE) for 195 countries and territories, 1990–2017: a systematic analysis for the Global Burden of Disease Study 2017. Lancet 2018;392:1859-922.
- 4. Ibanez B, James S, Agewall S, et al. 2017 ESC guidelines for the management of acute myocardial infarction in patients presenting with ST-segment elevation: the Task Force for the management of acute myocardial infarction in patients presenting with ST-segment elevation of the European Society of Cardiology (ESC). Eur Heart J 2018;39:119-77.
- **5.** Collet J-P, Thiele H, Barbato E, et al. 2020 ESC Guidelines for the management of acute coronary syndromes in patients presenting without persistent ST-segment elevation. Eur Heart J 2021;42:1289-367.
- **6.** Chowdhury R, Khan H, Heydon E, et al. Adherence to cardiovascular therapy: a meta-analysis of prevalence and clinical consequences. Eur Heart J 2013;34:2940-
- 7. Castellano JM, Sanz G, Peñalvo JL, et al. A polypill strategy to improve adherence: results from the FOCUS project. J Am Coll Cardiol 2014;64:2071-82.
- **8.** Bansilal S, Castellano JM, Garrido E, et al. Assessing the impact of medication adherence on long-term cardiovascular outcomes. J Am Coll Cardiol 2016;68:789-801.

- **9.** Castellano JM, Sanz G, Fuster V. Evolution of the polypill concept and ongoing clinical trials. Can J Cardiol 2014;30:520-
- 10. Smaje A, Weston-Clark M, Raj R, Orlu M, Davis D, Rawle M. Factors associated with medication adherence in older patients: a systematic review. Aging Med (Milton) 2018;1:254-66.
- 11. Caldeira D, Vaz-Carneiro A, Costa J. The impact of dosing frequency on medication adherence in chronic cardiovascular disease: systematic review and meta-analysis. Rev Port Cardiol 2014;33:431-7.
- 12. Ray KK, Molemans B, Schoonen WM, et al. EU-Wide cross-sectional observational study of lipid-modifying therapy use in secondary and primary care: the DA VINCI study. Eur J Prev Cardiol 2021; 28:1779-89.
- 13. Kotseva K, EUROASPIRE Investigators. The EUROASPIRE surveys: lessons learned in cardiovascular disease prevention. Cardiovasc Diagn Ther 2017;7:633-9.
 14. Visseren FLJ, Mach F, Smulders YM, et al. 2021 ESC guidelines on cardiovascular disease prevention in clinical practice. Eur Heart J 2021;42:3227-337.
- **15.** Patel A, Cass A, Peiris D, et al. A pragmatic randomized trial of a polypill-based strategy to improve use of indicated preventive treatments in people at high cardiovascular disease risk. Eur J Prev Cardiol 2015;22:920-30.
- **16.** Selak V, Elley CR, Bullen C, et al. Effect of fixed dose combination treatment on adherence and risk factor control among patients at high risk of cardiovascular disease: randomised controlled trial in primary care. BMJ 2014;348:g3318.
- 17. Thom S, Poulter N, Field J, et al. Effects of a fixed-dose combination strategy on adherence and risk factors in patients with or at high risk of CVD: the UMPIRE randomized clinical trial. JAMA 2013;310: 918-29.
- **18.** Joseph P, Roshandel G, Gao P, et al. Fixed-dose combination therapies with and without aspirin for primary preven-

- tion of cardiovascular disease: an individual participant data meta-analysis. Lancet 2021;398:1133-46.
- **19.** Thygesen K, Alpert JS, Jaffe AS, et al. Fourth universal definition of myocardial infarction (2018). J Am Coll Cardiol 2018; 72:2231-64.
- **20.** Moon SJ, Lee W-Y, Hwang JS, Hong YP, Morisky DE. Accuracy of a screening tool for medication adherence: a systematic review and meta-analysis of the Morisky Medication Adherence Scale-8. PLoS One 2017;12:e0187139.
- **21.** Tsao CW, Aday AW, Almarzooq ZI, et al. Heart disease and stroke statistics 2022 update: a report from the American Heart Association. Circulation 2022;145(8): e153-e639.
- **22.** Kolandaivelu K, Leiden BB, O'Gara PT, Bhatt DL. Non-adherence to cardiovascular medications. Eur Heart J 2014; 35:3267-76.
- **23.** González-Juanatey JR, Cordero A, Castellano JM, et al. The CNIC-Polypill reduces recurrent major cardiovascular events in real-life secondary prevention patients in Spain: the NEPTUNO study. Int J Cardiol 2022;361:116-23.
- **24.** Oesterle A, Laufs U, Liao JK. Pleiotropic effects of statins on the cardiovascular system. Circ Res 2017;120:229-43.
- **25.** Bakris G. Are there effects of reninangiotensin system antagonists beyond blood pressure control? Am J Cardiol 2010; 105:Suppl:21A-29A.
- **26.** Kolandaivelu K, Bhatt DL. Overcoming 'resistance' to antiplatelet therapy: targeting the issue of nonadherence. Nat Rev Cardiol 2010;7:461-7.
- **27.** Irving G. Cardiovascular disease and cancer compete for the outcome of death. BMJ 2014;349:g5227.
- 28. Vaduganathan M, Butler J, Krumholz HM, Itchhaporia D, Stecker EC, Bhatt DL. Regulation of cardiovascular therapies during the COVID-19 public health emergency. J Am Coll Cardiol 2020;76:2517-21. Copyright © 2022 Massachusetts Medical Society.